



HV-100G and ZEPHAIRE-200-G-ES

Hydrovection Stacked on a Full-Size Gas Convection Oven









Project _			
Item No			
Quantity _			

Requires Blodgett stacking kit #59259.

This model consists of a standard HV-100G stacked on a standard Zephaire-200-G-ES. For more information on each oven refer to the the HV-100G and Zephaire-200-G-ES specifications sheets.

SHORT FORM SPECIFICATIONS Provide Blodgett model HV-100G Hydrovection stacked on a model Zephaire-200-G-ES full-size gas convection oven.

HV-100G Hydrovection - Shall have fully welded 304 stainless steel liner. Liner to be coved top and bottom. Unit shall accept five 18" x 26" standard full-size bake pans. Doors shall be triple mounted, black glass with dual pane thermal glass windows, curved handle and simultaneous operation. Unit shall be heated by 60,000 BTU gas burner. Air in baking chamber distributed by single inlet blower wheel powered by a four speed, auto-reversing, 3/4 HP motor with thermal overload protection. Each chamber shall be fitted with bright halogen lamps, and five standard stainless steel removable racks. Unit shall have programmable manual control capable of storing 100 recipes. Control shall feature incremental moisture control, hot air, cool down modes, core probe cook & hold and USB connection. Breaker shut off switch on front panel for easy service. 1 year parts and 1 year labor warranty.

Zephaire-200-G-ES - Shall have porcelainized steel liner and shall accept five 18" x 26" standard full-size bake pans in left-to-right or front-to-back positions. Doors shall have dual pane thermal glass windows with single porcelain handle and simultaneous operation. Unit shall be gas heated with electronic spark ignition and shall cook by means of a dual-flow system combining direct and indirect heat. Air in baking chamber distributed by dual inlet blower wheel powered by a two speed, 1/3 HP motor with thermal Overload protection. Each chamber shall be fitted with five chrome-plated removable racks. Control panel shall be recessed with Cook/Cool Down mode selector, solid state manual infinite thermostat (200 - 500°F), and 60-minute timer. 1 year parts and 1 year labor, three year limited door warranty.

SHIPPING INFORMATION:

Approximate Weight:

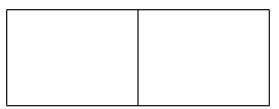
HV-100G 520 lbs. (236 kg) Zephaire-200-G-ES 617 lbs. (280 kg)

Crate size:

Each section 37-1/2" (952mm) x 43-1/2" (1105mm) x 52" (1321mm)



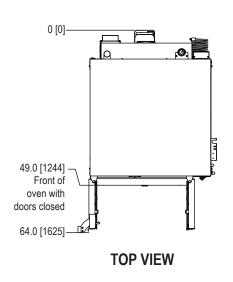
HV-100G STACKED ON ZEPHAIRE-200-G-ES

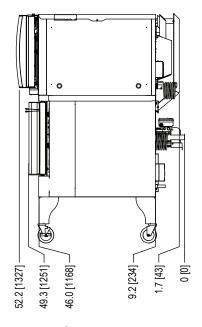


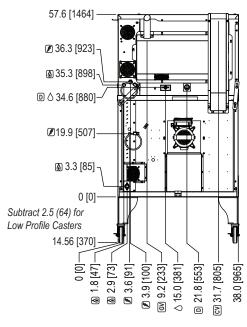
APPROVAL/STAMP

DIMENSIONS ARE IN INCHES (MM)

Gas	© Gas Vent		
Electric	CV Cavity Vent		
♦ Water	Drain		







SIDE VIEW

REAR VIEW

PRODUCT CLEARANCE:

6" (152mm) from combustible and non-combustible construction

MAXIMUM INPUT:

HV-100G 60,000 BTU/hr Zephaire-200-G-ES 50,000 BTU/hr

WATER & DRAIN CONNECTION - HV-100G:

Drain 1.25" OD drain connection Maximum drain temperature 140°F (60°C)

Water 3/4" NPT garden hose - cold water only

The drain piping must consist of temperature resistant material, greater than 160°F, and be of adequate diameter not to cause flow restriction. Improper materials may deform and cause restrictions, thus affecting performance.

Appliance is to be installed with backflow protection in accordance with Federal, State or Local codes.

WATER SUPPLY - HV-100G:

Good quality water feed is the responsibility of the owner. Water quality must be within the following general guidelines.

Chloramine: <0.2 ppm

The best defense against poor water quality is a water treatment system designed to meet your water quality conditions. Blodgett offers optional systems from

Optipure.

Water Pressure 30(min)-50(max) PSI

Water Consumption 2.5 - 4.0 GPH based on cooking mode

NOTE: The company reserves the right to make substitutions of components without prior notice

GAS SUPPLY:

HV-100G

3/4" NPT

Inlet Pressure:

Natural 7.0" W.C. static to unit Propane 14.0" W.C. static to unit

Zephaire-200-G-ES

3/4" NPT connection at rear of oven

Manifold Pressure:

Natural – 3.5" W.C
Propane – 10" W.C.

Inlet Pressure:

• Natural - 7.0" W.C. min. - 10.5" W.C. max.

• Propane - 10.5" W.C. min. - 13.0" W.C. max.

POWER SUPPLY:

HV-100G

Standard 115VAC, 10 amp, Nema 5-20R dedicated receptacle Option 208/240VAC, 5 amp, Nema 6-15 dedicated receptacle

Export Voltages available on request

Zephaire-200-G-ES

115 VAC, 1 phase, 6 Amp, 60 Hz., 2-wire with ground, 1/3 H.P., 2 speed motor, 1140 and 1725 RPM

230, 220/240VAC, 1 phase, 3 Amp, 50 Hz., 2-wire with ground, 1/3 H.P., 1 speed motor, 1425 RPM

6' (1.8m) electric cord set furnished on 115 VAC ovens only.

Blodgett recommends a Pass & Seymour, model 2097, GFCI due to the use of a variable frequency drive. Must be hard wired in some cases.